

Beede Electrical Instrument Company, Inc. 88 Village Street, Penacook, NH 03303-8910 Phone: (603) 753-6362 FAX: (603) 753-6201

Since 1917 Visit our WEB site http://www.beede.com ISO 9001 CERTIFIED

AGRICULTURAL •

AUTOMOTIVE •

INDUSTRIAL .

MARINF •

TRUCK •

BUS .

WARRANTY

PUSH-IN

BARE WIRE

LAMP

Beede Electrical Instrument Co., Inc. warrants all instruments and accessories free from all defects in workmanship and materials on gauges that are less than

three (3) years old or have been in service fewer than two

(2) years and, at no charge, will replace or repair at Beede's option all instruments that fail. Contact Beede for complete details.

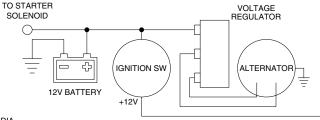
2" Air-Core Paddle Wheel Speedometer Installation Instructions

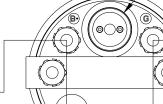


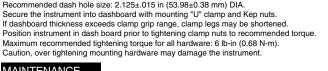
please contact the factory. Disconnect battery cables before installing the instrument.

Check for obstructions behind dash panel such as wires

and hoses before cutting the mounting hole for the instrument.









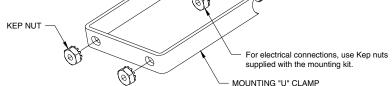
MOUNTING

Periodically check and torque all hardware per mounting specifications. Clean electrical connections if corrosion develops around hardware. Clean glass with a soft, damp, clean cloth.

THANK YOU!

548141 REV A

Thank you for purchasing a Beede instrument. Our instruments are made for you in the U.S.A. Visit or WEB site at www.beede.com or contact customer service for information on this or other Beede Instruments



PADDLE WHEEL SENDER -Refer to installation and calibration instructions supplied with the paddle wheel sender.

REAR VIEW

INSTRUMENT

BLUE WIRE

